BMUS»

General Medical Case 9 June 2023

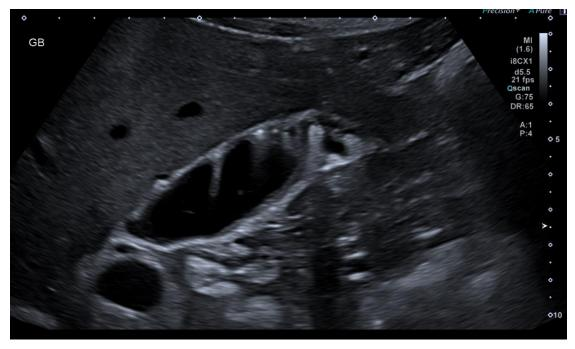
Clinical details: GP referral

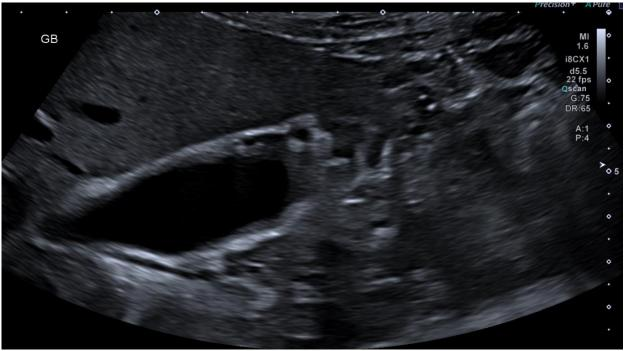
57 y/o male. Low grade RUQ pain. Weight loss, ? cause ? gallstones

THE BRITISH MEDICAL ULTRASOUND SOCIETY

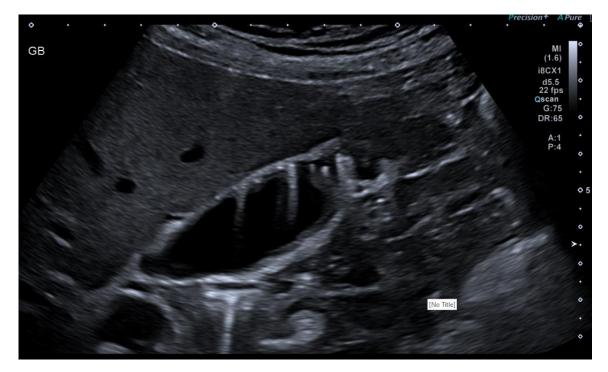


Gallbladder





BMUS»



Gallbladder





Do not progress to next slide until you have attempted to write your own report



US Report:

The gallbladder wall is irregular, thickened and contains Rokitansky-Aschoff sinuses. Appearances typical for adenomyomatosis. No gallstones identified.

BMUS»

Adenomyomatosis Fact File

Benign common condition charcterised by hyperplastic changes in the gallbladder wall and pathognomonic epithelial invaginations (Rokitansky-Aschoff sinuses) containing crystal deposits that give rise to small 'comet tail' artefacts.

Epidemiology/Incidence:

Common – found in around 9% of cholecystectomy samples.

Risk factors:

Chronic inflammation, age over 50, 3:1 female dominance ratio.

Symptoms:

Often asymptomatic but may be associated with RUQ pain due to chronic inflammation, especially where there are coexisting gallstones.